



# Welcome...

Composite Doors are a range of secure, strong and stylish products that are designed to enhance and improve your home...

Manufactured at our state-of-the-art production facility, each product range is crafted to only the highest standards using tough, durable materials and advanced techniques throughout the manufacturing process. All products, therefore, offer only the highest standards in **quality, security and energy efficiency guaranteed**.

### **Door Features**


Composite doors are the ideal solution for homeowners seeking a thermally efficient, secure and stylish door; below are just some of the key features and benefits:

- Genuine wood-effect door, available in a range of styles and colours with matching glass designs
- The composite door is strong and durable; ensuring your home and family are kept safe and secure
- All doors are fitted with high security, multi-point locking systems as standard
- All composite doors offer only the highest standards in thermal and energy efficiency
- With excellent weather resistant properties, the door will provide protection to your home during harsh weather conditions
- Composite doors will not rot and will require only the minimum amount of maintenance
- The door will fit perfectly into any existing home or new build property

### **Door Materials**

With today's changing climate, demand for a door that is durable, secure and thermally efficent is high; that is why our Composite Door has been designed specifically to meet these demands:

- The core material of the composite door is CFC-free polyurethane foam, this provides outstanding levels of thermal efficiency and noise insulation
- The door's internal and external skins are constructed from an impact-resistant Glass Reinforced Plastic (GRP)
- GRP is light, but has a higher strength ratio weight for weight than mild steel, making the door extremely strong and durable.







# **Door Colour Options**



<sup>\*</sup>Please note some matching coloured outerframes may be available as as non-stock colour only - please check when ordering

## **Decorative Glass Colours**

Glass designs for each door style are shown in the following pages. If a glass design features colour options these will be shown as codes.

The codes represent the following colours:

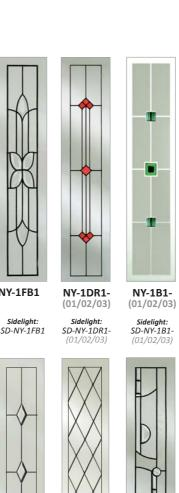
01	Blue
02	Green
03	Red
04	Black
05	Clear
06	Yellow

# **Backing Glass Options**



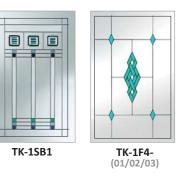












**Sidelight:** SD-TK-1F4-(01/02/03)



TK-1B5

Sidelight: SD-TK-1B5 Sidelight: SD-TK-1DB6



TK-1DR1-(01/02/03/05)

**TK-1G\***\*Geo Bar available in white, black & cream only

Sidelight: SD-TK-1DR1-(01/02/03/05)

Plain Glass: TK-P







GV-1B-(01/02/03/05) Sidelight: SD-GV-1B-(01/02/03/05)





Sidelight: SD-GV-1B5

GV-1DB3 Sidelight: SD-GV-1DB3

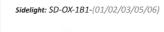
GV-1DB4 (01/02/03) **Sidelight:** SD-GV-1DB4-(01/02/03)

Plain Glass: GV-P







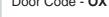







Sidelight: SD-OX-1DB5-(01/02/03/04)

Plain Glass: **OX-P** 







AT-1B1-AT-1F2 (01/02/03/05/06)

Sidelight: SD-AT-1B1-(01/02/03/05/06)

Sidelight: SD-AT-1F2

AT-1L

Sidelight: SD-AT-1L



AT-1B3

Sidelight: SD-AT-1B3



AT-1G\* \*Geo Bar available in white, black & cream only

Sidelight: SD-AT-1G1

Plain Glass: AT-P





Door Code - RO



RO-2L Sidelight: SD-RO-1L



RO-2B1-(01/02/03) **Sidelight:** SD-RO-2B1-(01/02/03)



Plain Glass: RO-P

RO-2DB1-(01/02/03/04) Sidelight: SD-RO-2DB1-(01/02/03/04)









MC-1R3 Sidelight: SD-MC-1R3



MC-1B-(01/02/03/05) Sidelight: SD-MC-1B2-(01/02/03/05)



MC-1B1-(01/02/03) Sidelight: SD-MC-1B1-(01/02/03)




MC-1DB2-(01/02/03/04) Sidelight: SD-MC-1DB2-(01/02/03/04)



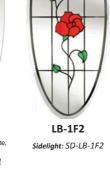
MC-1L Sidelight: SD-MC-1L

Plain Glass: MC-P





LB-1G\* \*Geo Bar available in white, black & cream only Sidelight: SD-LB-1G1






LB-1B4 Sidelight: SD-LB-1B4

LB-1DB7-(01/02/03/04) Sidelight: SD-LB-1DB7-(01/02/03/04)

Plain Glass: LB-P











Cotswold Stippolyte





Contora








Cotswold Stippolyte





Contora





# Collection Condon

Door Code - **LD** 

# Sidelights & Fanlights

Sidelights and fanlights are a stylish and practical addition to your door choice, and are available to match many of the glass designs featured in this brochure.

Sidelights are available in half and full options (*selected designs only*). Please ask your Sales Representative for further information.

# **Door Furniture Options**

### Lever/Lever Handles

Available in black, white, chrome and brass.

### **Door Furniture\***

Letterboxes are available in: black, white, chrome and brass.

Door knockers are available in as: urn knocker, urn knocker with peephole, scroll knocker and Lion Knocker. Colour choices for all knockers are black and brass.

\*Additional charges apply



# **Door Specification**

Door Slab	Core material: CFC-free polyurethane foam. Skins: Impact resistant Glass Reinforced Plastic (GRP) external and internal skin. Please ensure you select inside and outside colours for the door slab (standard will be white inside and coloured outside unless stated). Colour options are: white, black, cream, red, blue, green, oak and rosewood.	
PVCu Frame	Inliten 70mm System. Doors will be mounted on a white frame unless otherwise stated. Cream doors will be mounted on a cream frame. Outerframes available in: white, black, cream red, blue, green, oak and rosewood (some colours available as non-stock only, please check when ordering). NB: outerframe colours may not be exact match to slab colours	
RAL Colours	Black: 9017 White: 9016 Cream: 9001 Red: 3013 Green: 6009 Blue: 5011 Oak: 8001 These are approximate matches to RAL colours as the paint system used is not a true RAL colour	
Reinforcement	Steel reinforced outerframe	
Locking Mechanism	Euro-cylinder locking system fitted as standard. Cylinder-free locking also available at an extra charge. Locking systems designed to meet the requirements of PAS 23/24 and Secured by Design. Lever Pad/Night Latch and Lever/Lever Locks available.	
Handles	Lever/lever handles will be fitted as standard. Lever/lever handles will also be fitted to lever/pad locks for leverage. To open lever/pad lock from the outside, turn the key towards the door frame to open. White handles fitted on white doors as standard. Specify handle colour on coloured doors. Available in black, white, chrome or brass.	
Hinges	White hinges as standard on white frames. For coloured frames, please choose hinge colour. Cream doors will feature chrome hinges as standard. No black hinges available.	
Door Furniture	Letterboxes, knockers and numbers available as optional extras.	
Furniture Colour	Brass, chrome, black and white handles and letterboxes. Black or brass door knockers, letters and numerals.	
Threshold	76mm door threshold as standard. Stormguard Threshold available as an optional extra.	
Glazing Cassettes	Glazing cassettes on the composite door can be replaced	
Warranty	10 year warranty. Composite doors meets all the stringent British Standard tests compliant with Parts L and M of building regulations.	
Delivery	Standard delivery times apply (may be longer for non stock colours).	

# **Ordering Information**

- Step 1 Select Door Style ie: New York
- **Step 2** Select Door Slab Colour please specify inside and outside colours
- **Step 3** Select Glass Design include colour code if glass design features colour options
- Step 4 Select Backing Glass
- Step 5 Select Door Frame Colour
- **Step 6** Select Sidelights (*if required*)
- Step 7 Select Door Furniture Options





Police Preferred Specification

11